Measuring Skill Outcomes: A Strategy for Credentialing Gerontologists

Donna E. Schafer, Ph.D., C.P.G.

National Association for Professional Gerontologists (NAPG)

John M. Bratten, Ph.D., C.P.G. Experience Works

Anabel O. Pelham, Ph.D., C.P.G. San Francisco State University

AGHE, Denver, CO, February-March, 2014

Measuring Skill Outcomes

BACKGROUND

Professionalizing Gerontology

Accrediting academic Gerontology programs.

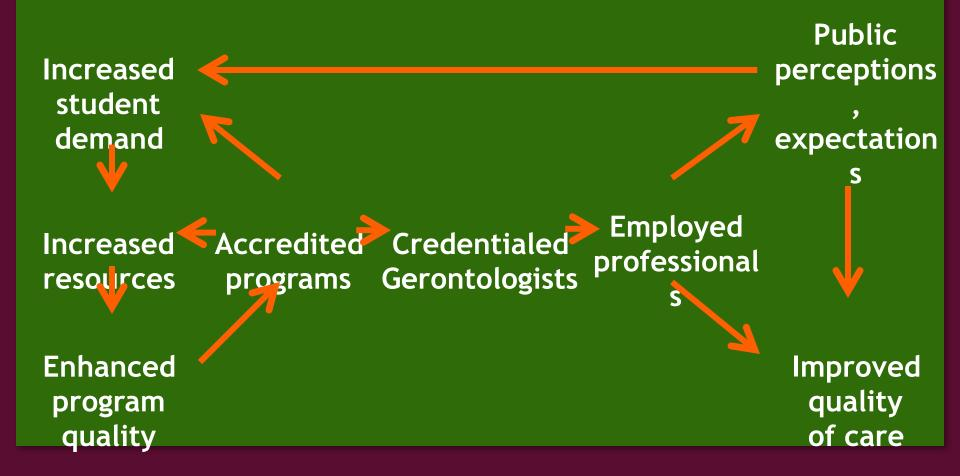
Credentialing gerontology program graduates.

Promoting the employment of credentialed, professional Gerontologists.

Professionalization of Gerontology Model

Academy


Community



Why NAPG Credentials Gerontologists

In response to student demand for independent credentialing that legitimizes and differentiates the education of Gerontology program graduates from those who call themselves "Gerontologists" after attending little more than a weekend workshop.

NAPG in a Nutshell



Founded in 2005 as a non-profit 501(c)3

200 + credentialed members in 30 states, five countries

Members are credentialed based on completed course work and "bio-psycho-social" exam

Visit us in Confluence Ballroom (exhibit area),
Booth 2

www.NAPGerontologists.org

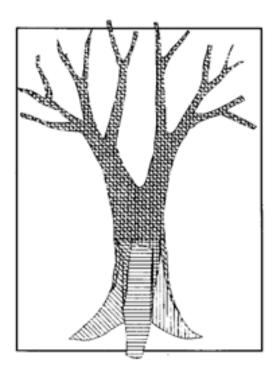
Present Study's Purpose

To develop NAPG's capacity to credential Gerontologists based on skill outcomes or competencies.

Specifically, to develop a method for reliably measuring competencies.

Core Principles and Outcomes

OF GERONTOLOGY, GERIATRICS AND AGING STUDIES INSTRUCTION



PAMELA F. WENDT

DAVID A. PETERSON

ELIZABETH B. DOUGLASS

ASSOCIATION FOR GERONTOLOGY IN HIGHER EDUCATION

Wendt et al. Program Orientations

Liberal Arts

Professional

Scientific

Wendt et al. Domains

Structure/Contexts/Heterogeneity
Concepts and Theories Used to Study
Aging

Stability and Directions of Change

Ethical Issues

Scholarship and Research

Application/Practice

Examples of Skill Outcomes

DOMAIN: Ethical Issues

Identify current ethical issues in the field of aging.

Relate personal, social and/or professional value systems in research and practice.

Behave ethically in relation to clients, colleagues and the profession.

Measuring Skill Outcomes

METHODS AND PROCEDURES

Basic Procedure

Operationalized 18 skill outcomes (i.e., Competencies) from Wendt, et al. into essay questions.

Developed a scoring rubric for each essay question.

Trained three evaluators (authors).

Evaluators independently scored essay questions using scoring rubrics.

Respondents

49 students enrolled in SFSU Master of Arts in Gerontology Program.

45 are women

Age (n = 47)

M = 39

Range: 20-65

Semesters in formal GRN training (n = 49)

M = 2.4

Range: 1-9

Years worked with older adults (n = 49)

M = 8

Range: 0-30

Data Collection

Four rounds of administering essay tests to SFSU Master's students

Two Wendt et al. Domains (with skill Outcomes) tested per round

Three separate SFSU GRN classes

Fall, 2012; Spring, 2013; Fall, 2013 semesters

Data Totals

63 papers

400 essay answers

Scoring

Two Sets

Two Scoring Rubrics

Two Sets

Set 1

Sampled five papers per round.

Set 2

Remainder of papers from that round.

Two Rubrics

Original Rubric

Ordinal-level scores

Excellent = 4

Good = 3

Fair = 2

Poor = 1

No response/unrelated = 0

Two Rubrics

Revised Rubric

Continuous-level scores

Values ranging from 0 to 5 depending on PRESENCE or ABSENCE of a scoring element

Measuring Skill Outcomes

RESULTS

Rates of Inter-rater Agreement for Scores in Each of Two Sets

		Rate			
Set	n essays	Zero	2 Raters	3 Raters	% Agree
First	125	15	71	39	88
Second	275	11	156	108	96
% Agree		6	57	37	

Results from One-way ANOVA for Inter-rater Differences in Mean Scores BY SET

	Source of		16	116		
Set	Variability	SS	df	MS	<u> </u>	P
1	Between raters	7.31	2	3.66	2.45	.09
	Within raters	555.55	372	1.49		
	Total	562.86	374			
2	Between raters	2.17	2	1.08	.76	.47
	Within raters	1165.79	821	1.42		
	Total	1167.96	823			

Rates of Inter-rater Agreement by Rubric Type/Level of Measurement

		Rate			
Rubric	n essays	Zero	2 Raters	3 Raters	% Agree
Original	172	18	99	55	90
Revised	228	8	128	92	96
% Agree		6	57	37	

Results from One-way ANOVA for Inter-rater Differences in Mean Scores BY RUBRIC

Rubric	Source of Variability	SS	df	MS	F	p
Original	Between raters	6.08	2	3.04	2.32	.10
	Within raters	672.02	513	1.31		
	Total	678.10	515			
Revised	Between raters	.61	2	.30	.28	.76
	Within raters	741.97	681	1.09		
	Total	742.58	683			

Measuring Skill Outcomes

DISCUSSION and CONCLUSIONS

Reliability

- "Training" period between sets was very useful to establish rater agreement.
- "Revised" scoring rubrics superior to "Original" rubrics, regarding ease of development, rater training, rater agreement and continuous level of measurement for future analyses.

400 essay answers sufficient to test reliability

Generalizability

Basic method of operationalizing competencies into essay questions, creating scoring rubrics, and rater training can be applied to other domains/competencies in addition to Wendt, et al.

Scoring method to assess competency (unlike self-evaluations or instructor evaluations using a Likert-type scale) can be used by "third party" evaluators.

This method of competency-measurement could be an effective program "exit exam."

Next Steps

Identify partners for testing construct validity of these or other competency domains.

Identify partners for developing scoring rubrics for students at other educational levels (e.g., associate arts or certificate levels).

Phase in this form of assessment for NAPG credentialing purposes.



General Information: www.napgerontologists.org

Postal Address: P.O. Box 1209 Los Altos California 94025

office@napgerontologists.org

Telephone: 650-947-9132